

CYPRESS - D00032

2565 SQ. FT. | 1-STORY 3 BEDROOMS | 2 BATHROOMS | 2-CAR GARAGE STUDY | FORMAL DINING | COVERED PATIO



ELEVATION A







ELEVATION C

LISA HENRICKS, Sales Counselor 805 617 8697 (C) | Lisa.Henricks@PartnersInBuilding.com

HOMES FROM THE LOW \$500s

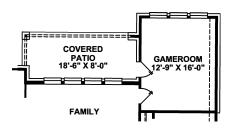
PAUL TAYLOR

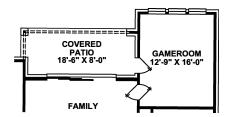
**COM **



CYPRESS PLAN D00032

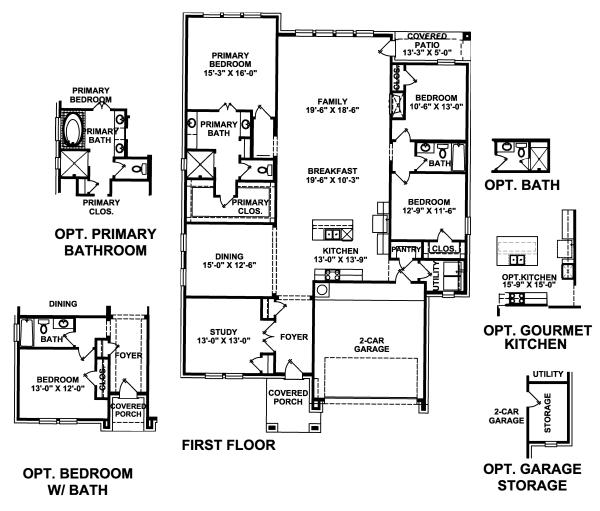
2565 SQ. FT.





OPT. GAMEROOM AND COVERED PATIO

OPT. GAMEROOM W/ SLIDER



WINDOW PLACEMENT, ROOF LINE AND PORCHES MAY VARY BY ELEVATION. SQUARE FOOTAGE AND ROOM DIMENSIONS ARE APPROXIMATE. VARIANCES IN SQUARE FOOTAGE MAY OCCUR IN DIFFERENT ELEVATIONS OR WHEN DIFFERENT EXTERIOR MATERIALS ARE USED. SPECIFICATIONS AND SPECIAL FEATURES ARE SUBJECT TO CHANGE WITHOUT NOTICE. THESE PLANS AND SPECIFICATIONS ARE COPYRIGHTED AND MAY NOT BE USED WITHOUT THE EXPRESS WRITTEN CONSENT OF PARTNERS IN BUILDING, L.P.